

SYNCHRONIZE DATA BETWEEN DIFFERENT COMPANIES IN MICROSOFT DYNAMICS 365 BUSINESS CENTRAL

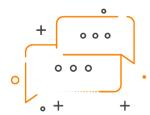




Master Data Intercompany

App for Microsoft Dynamics 365 Business Central

0000



DO YOU WANT TO SYNC DATA BETWEEN A PARENT COMPANY AND MULTIPLE SECONDARY COMPANIES? DO YOU NEED TO REPLICATE DATA BY SETTING RESTRICTIONS FOR SECONDARY COMPANIES?

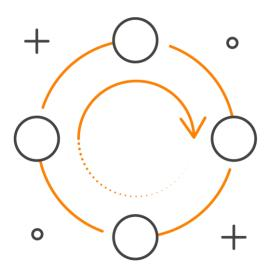
DO YOU WANT TO TRACK SYNC ENTRIES?



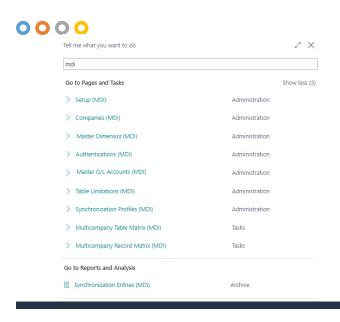
The Eos Solutions Master Data
Intercompany app allows you to replicate
data from any table between different
companies, whether that data is in the
same database or in different databases.







Here is a list of the features involved



ALT + Q and MDI

Press ALT + Q and digit "MDI" for a list of the features involved



Choose the tables

to replicate, connect to remote environment using Oauth2 connection



For each table

you decide field by field, what to synchronize



Consider

whether to allow any changes by the target companies

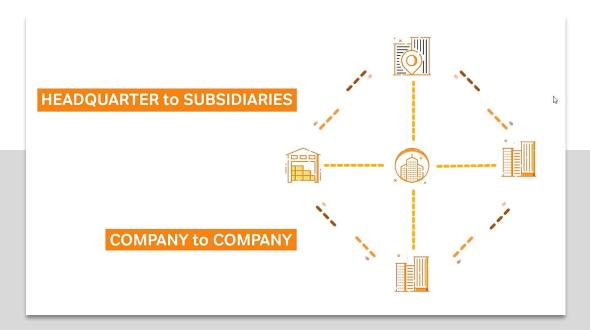


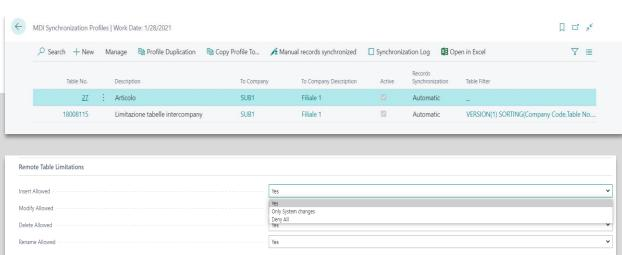
Monitor

chart of accounts and dimensions' synchronization separately



Synchronization Profiles (MDI)



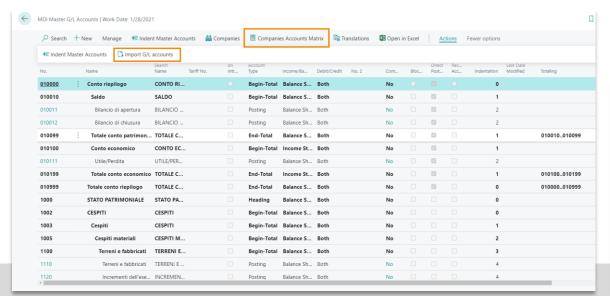


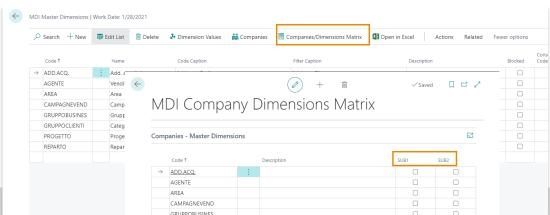
It is possible to set, for each company, which data (both standard and custom tables) to synchronize.

Remote Table Limitations

For the table indicated in the General tab, you can limit the actions that each target company can take. The setup is set on the source company and will then be synchronized, and then replicated, to all other companies.

Synchronization Profiles (MDI)





Master G/L Accounts

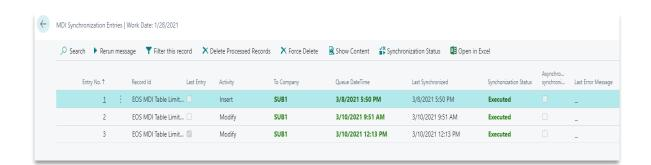
Since the hierarchy between the companies could also be horizontal (the companies are all operational, there is no real "source" company) it can be useful to have a limited control for the Chart of Accounts and Dimensions.

This control is exercised in Master G/L accounts (MDI).

Master Dimensions

The same thing is possible with Dimensions. On the page MDI Master Dimensions from Actions->Import Dimensions, you can import them and decide which ones to replicate to different companies.

Synchronization Profiles (MDI)



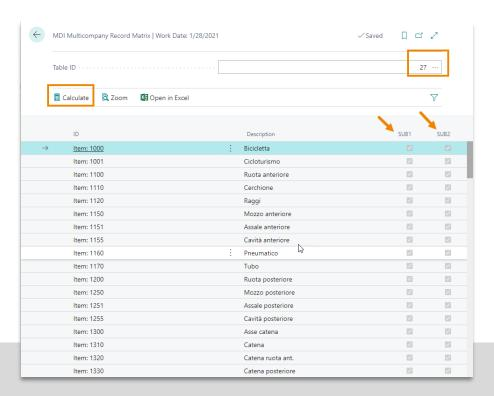
Synchronization Entries

On the page Synchronization Entries (MDI you can view all synchronized entries and any errors.

You can eventually re-perform synchronizations.

In Synchronization Status the options are:

- Executed
- Failed (possibly with a message explaining the error in "Last Error Message" field.



Multicompany table matrix

The page gives us global control over synchronized data.

The record count is displayed for each synchronized table so that you can identify any synchronization issues.

The Page already opens prefiltered with tables that are set up in synchronization profiles.

is still possible to edit the "Table filter" field. Each line displays one of the tables to synchronize. The columns display the companies, and you can get an overview of the result of synchronization— that is, if the field has been synchronized and in which Company.

Master Data Intercompany App for Microsoft Dynamics 365 Business Central





Some features of the Master Data Intercompany apprequire a subscription.

The subscription can be activated from Subscription control panel or directly from the notification messages that the system proposes, by clicking on the link that allows you to start the subscription wizard.

Contact us for more info:

www.eos-solutions.it/en/contact-support.html









