



# Inventory Valuation and Costing (IVC)

Implement inventory valuation "scenarios" using different costing configurations in Microsoft Dynamics 365 Business Central

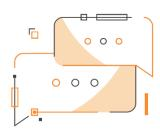




# **Inventory Valuation and Costing (IVC)**

App for Microsoft Dynamics 365 Business Central

The Inventory Valuation and Costing app allows you to implement inventory valuation "scenarios" using different costing configurations in Microsoft Dynamics 365 Business Central.



Do you need to evaluate and compare your warehouse using different scenarios and valorization methods?

#### How it works

Inventory Valuation and Costing for Business Central helps you analyze and understand warehouse valuation from different point of view. It supports the following features:

- Definition of calculation scenarios
- Capability of calculating freely defined periods such as date ranges and calculation parameters
- Management of additional costs aimed at full costing
- Archive and reuse historical data such as Items, Bills of materials and Routings



#### **Quick Guide**

Ready to go in a few steps

- 1. Make the Item Costing Setup
- 2. Define the costing periods
- 3. Archive data / Calculate actual data

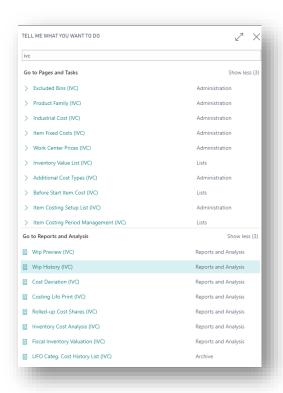




- Drill down to detailed costs to see Capacity / Components / Subcontracting costs
- Evaluate WIP costs

# Inventory Valuation and Costing (IVC) – SUMMARY

Press ALT + Q e digit "IVC" for a summary of the involved functionalities:



#### Item Costing Setup List (IVC)

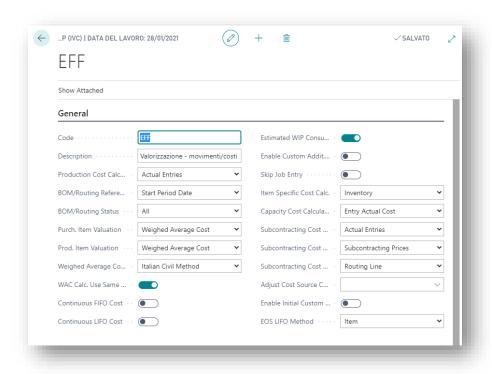
Open Item Costing Setup List (IVC).

Some parameters must be specified for the correct operation of the procedure:

- Calculation of the production cost;
- Calculation of capacity costs;
- Evaluation of purchased items and products;
- Weighted average cost calculation method, etc.



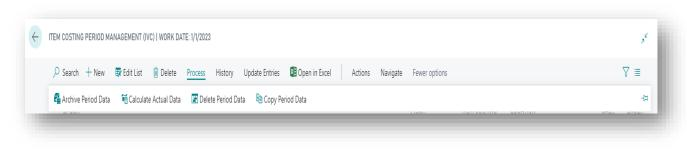




## Item Costing Period Management (IVC)

This page allows you to calculate the various types of cost of the items in the warehouse for the reference periods, determining the fiscal value of the warehouse for each period.

The main features are:



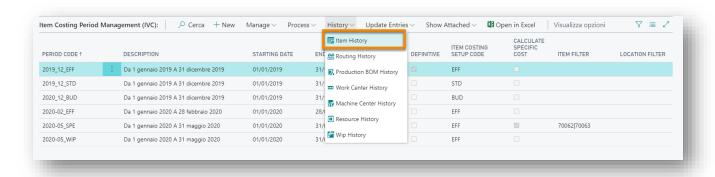
Azione	Descrizione
Archive Period data	To generate a local version of the item master data, which now also includes fields for calculating the various types of costs associated with them. It is a method of calculating costs that takes place alongside the standard. The cost calculation methods are defined in the setup as illustrated above
Calculate Actual data	to calculate costs for previously stored data





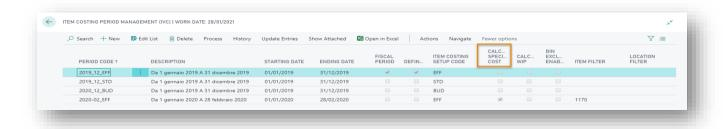
As standard cost, the one present in the item card is inherited, so it is not calculated by the costing

After performing the calculation, by clicking on History->Item History, it is possible to consult the various types of cost calculated for the single item:



### Specific costs calculation

For the period being calculated, the "Calculate specific cost" flag must be set:



The effects of the calculation are:

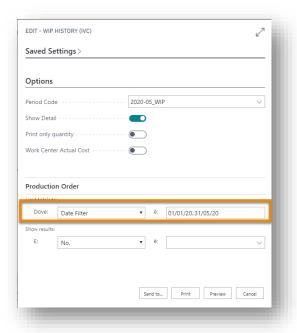
If in the "Item Costing Setup (IVC)" the field " Calc. Specific Cost" is compiled with "Amount": in "Average Cost" and "Weighted Average Cost" of the period management are listed the average costs per lot / serial / variant calculated as weighted average costs depending on the quantity of each single lot / serial / variant on the total final amount.



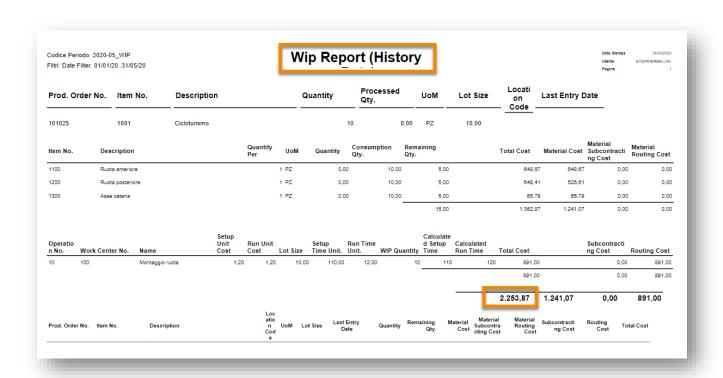


## Wip History (IVC)

The calculated data can be viewed through the Wip History (IVC) report:



### Print example:



## Subscription

Some features of the Inventory Valuation and Costing app require a subscription.

The subscription can be activated from Subscription control panel or directly from the notification messages that the system proposes, by clicking on the link that allows you to start the subscription wizard

Contact us for more info:

www.eos-solutions.it/en/contact-support.html





