

MANAGE EMPTIES BASED ON ORDER LINES IN MICROSOFT DYNAMICS 365 BUSINESS CENTRAL

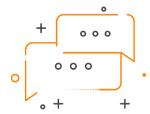




Empties Management

App for Microsoft Dynamics 365 Business Central

0000

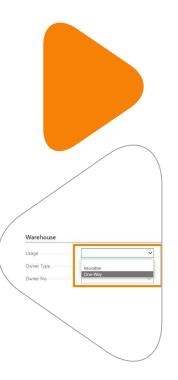


DO YOU WANT TO MANAGE EMPTY CONTAINERS IN WAREHOUSE? DO YOU WANT TO KNOW THE EMPTIES BALANCE AT THE CUSTOMER'S SITE? DO YOU NEED TO CHARGE THE EMPTIES TO THE CUSTOMER?

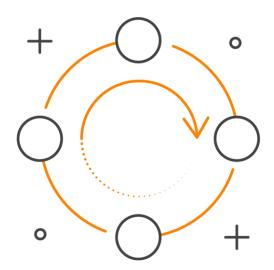
DO YOU WANT THE SYSTEM TO AUTOMATICALLY CALCULATE PACKAGES BASED ON ORDER LINES?



Eos Solutions Empties Management (EPM) app allows you to manage empties (packages/pallets/load carrier) based on order lines after defining the packaging materials in Microsoft Dynamics 365 Business Central.

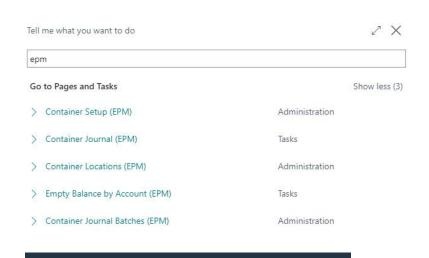






HERE IS A LIST OF THE FEATURES INVOLVED





ALT + Q and EPM

Press ALT + Q and digit "EPM" for a list of the features involved



Define empty packages

as returnable or not. You have also the possibility to manage the warehouse handling of empties.



Charge the empties

to clients if necessary



View empties balance

at the customer's site



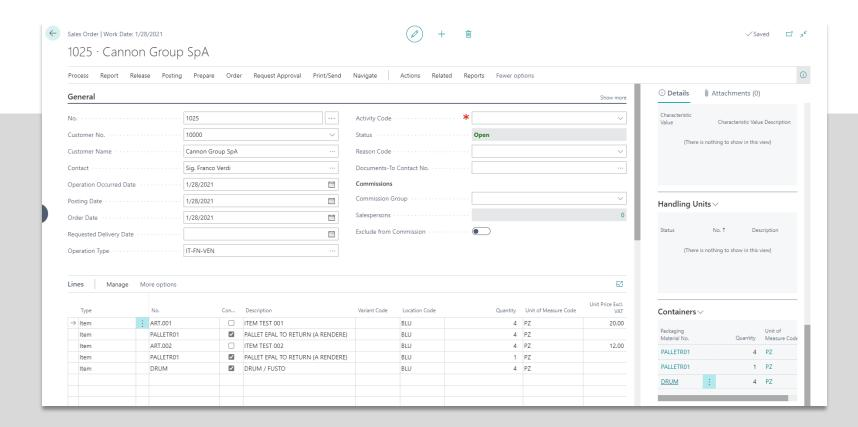
Manage packaging

instructions in order for the system to calculate empties automatically



SALES ORDER

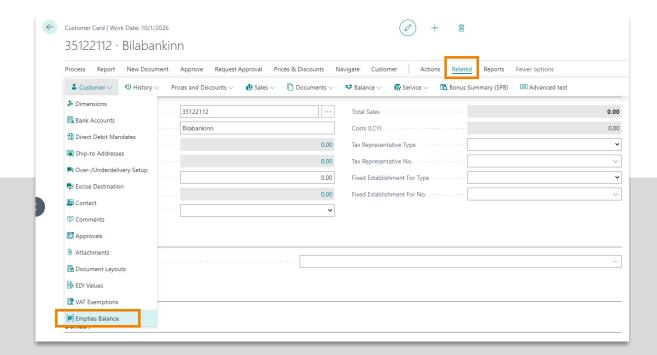


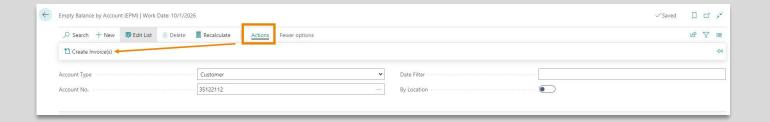


After filling in the fields for one or more items for which the packaging instructions were previously created, on the right there is a factbox that summarizes the empties in the document, calculated by the system based on the item quantity indicated on the lines.

After posting the shipment, the empties are moved to the shipment.

EMPTIES INVENTORY







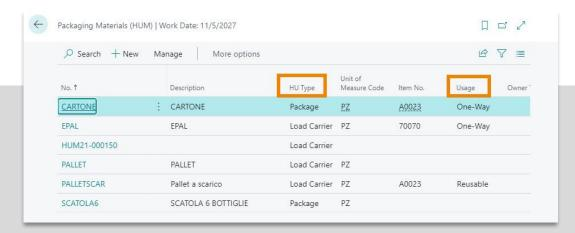
By clicking on the field, the system shows entries related to the packaging.

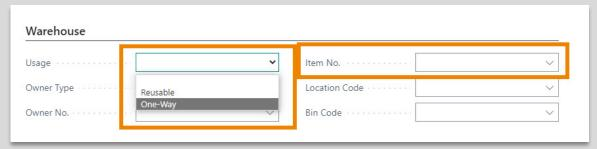
From the Customer card, by pressing Related-> Customer-> Empties balance you can see how many, and which empty the selected customer has in stock with him.

From Actions-> Create Invoices it is possible to perform the empty invoicing directly from the page.

SETUP







No. 4	Dis	ia	Description	Priority	Item Category Code	Item No.	Variant Code	Unit of Measure Code	Source Type	Source No.	Source Posting Group	Def	Packaging Material No.	Load Carrier No.	Handling Units	Packaging Material
→ <u>PI21-00010</u>	1		SCATOLA 6 BOTTIGLIE su Pallet	0		2000	GIALLO	PZ					SCATOLA6	PALLETSCAR	Both	5
PI21-00009			CARTONE su PALLET	0		2000	ROSSO	PZ					CARTONE	PALLET	Both	1
PI21-00008			Pallet a scarico	0		1000		PZ				100		PALLETSCAR	Both	1
PI21-00007		V		0		1000		PZ							Both	1
PI21-00006			CARTONE su PALLET	0		2001_L		PZ					CARTONE	PALLET	Both	10
PI21-00005		Ø	CARTONE	0		2001_L		PZ	Vendor				CARTONE		Both	1,000
PI21-00004		133	SCATOLA 6 BOTTIGLIE	0									SCATOLA6		Both	1
PI21-00003			EPAL	0		2001	GIALLO	PZ	Customer	10000				EPAL	Both	5
PI21-00002			CARTONE	0		1120		PZ					HUM21-0000		Both	10

On the Packaging Materials (HUM) page, the HU

Types must be defined and, specifically, you need to choose if they are

Load carrier: (eg., pallet): on the load carrier you can load packages with additional boxes inside


Package: simple box, which can be connected to other boxes. Then all together they can be loaded onto a load carrier.

For each container it must be defined whether it is a returnable or a non-returnable item.

You need to define the packages in detail so that the system can correctly assign the empties based on the order lines.

Empties Management (EPM) App for Microsoft Dynamics 365 Business Central





Some features of the Empties Management (EPM) app require a subscription.

The subscription can be activated from Subscription control panel or directly from the notification messages that the system proposes, by clicking on the link that allows you to start the subscription wizard.

Contact us for more info:

www.eos-solutions.it/en/contact-support.html











