

CREATION, DISTRIBUTION AND ARCHIVING OF DOCUMENTS, IN MICROSOFT DYNAMICS 365 BUSINESS CENTRAL











## **DocSolutions For ARXivar Next**

**App for Microsoft Dynamics 365 Business Central** 

DO YOU WANT TO STORE DOCUMENTS WITHOUT LEAVING YOUR ERP? DO YOU NEED A PREVIEW OF THE UPLOADED DOCUMENTS?

DO YOU WANT 23 TABLES ALREADY CONFIGURED AND READY TO USE? DO YOU WANT TO SET UP DOCSOLUTIONS QUICKLY, IN JUST A FEW STEPS?

The **DocSolutions For ARXivar Next** Eos Solutions app allows integration with ArxivarNext, a platform to **create, distribute and store documents**, in Microsoft Dynamics 365 Business Central.



#### Here is a list of the features involved



**Press ALT + Q and ARX** 

**Quick start setups** 

to run DocSolutions in 5 minutes

More than one storage address

for Table is admitted

23 tables

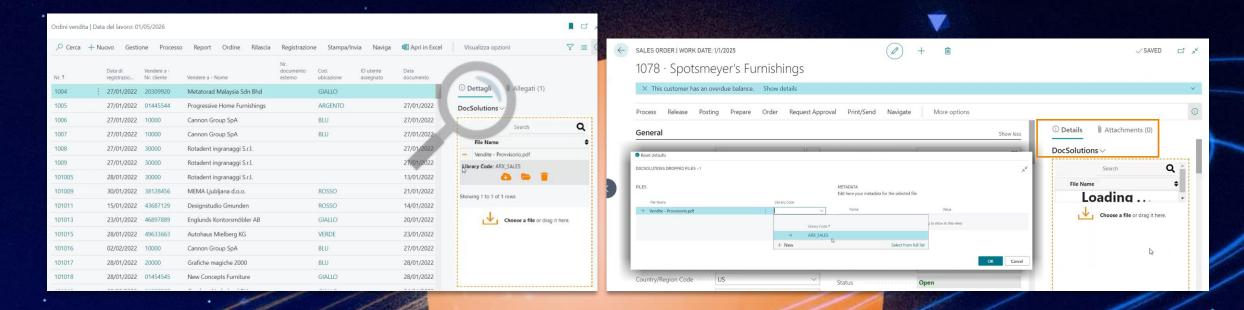
supported Out of the Box

**Preview** 

of ARXivar attributes in Business Central factbox

### Upload and share files





After configuring the setup, by opening a List, you will see the DocSolutions factbox on the right.

To upload a file, you can choose it by clicking on "Choose a file" or drag & drop (also active from Outlook).

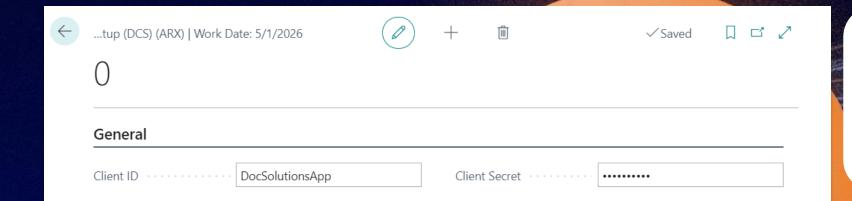
You can delete the file by pressing on the recycle bin.

You can download the file by pressing on the cloud. icon.

The magnifying glass (Search) allows you to filter the uploaded files.

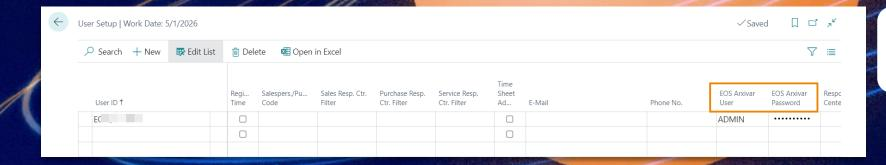
## Setup





On the Arxivar Setup page enter Client ID and Client Secret (located on the Arxivar administration page)

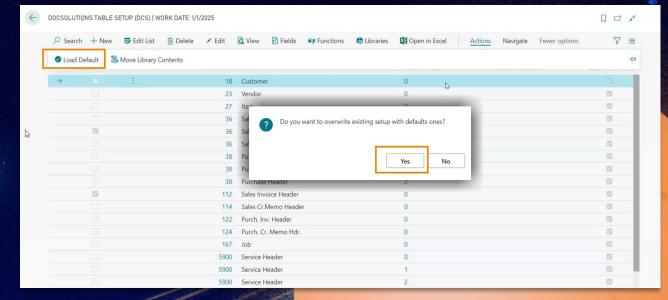
to allow the connection between DocSolutions and ArxivarNext.



On the User Setup page you need also to perform the user authentication

# Setup





In DocSolutions (DCS) Table
Setup, the default setups must
be loaded from Actions-> Load
Default in a few steps

ARXIVAR DEFAULTS		7 <sup>K</sup> ×
The arxivar Next endpoints that will be used to create the defaults setup		
Client ID	DocSolutionsApp	
Client Secret	I	
		Next
ARXIVAR DEFAULTS	<b>▼</b>	7 <sup>K</sup> ×
The anxivar Next endpoints that will be used to create the defaults setup		
Arxivar API URL	http://br-labsdev2:8888/ARXivarNextWebApi	
Document Type · · · · · · · · · · · · · · · · · · ·	Generic documents	
Aoo	Eoslabs	
		Import defaults

#### DocSolutions For ARXivar Next App for Microsoft Dynamics 365 Business Central

**SUBSCRIPTION** 

Some features of the DocSolutions For ARXivar Next app require a subscription.

The subscription can be activated from Subscription control panel or directly from the notification messages that the system proposes, by clicking on the link that allows you to start the subscription wizard.

Contact us for more info:

www.eos-solutions.it/en/contact-support.html











