

MANAGE THE DELIVERY ROUTES FOR DOCUMENTS CALCULATING AND OPTIMIZING TIMES AND ROUTES, IN MICROSOFT DYNAMICS 365 BUSINESS CENTRAL











Delivery Route Planner

**App for Microsoft Dynamics 365 Business Central** 

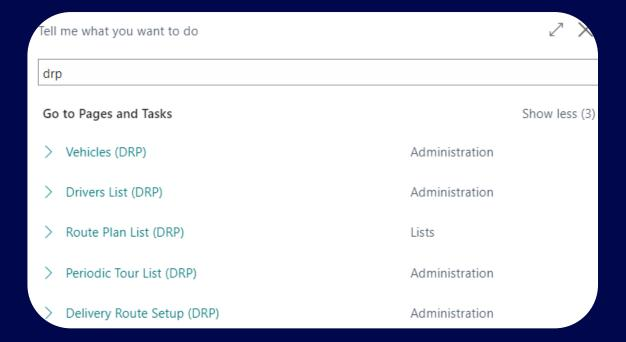
DO YOU WANT TO MANAGE DELIVERY ROUTES FOR YOUR ERP DOCUMENTS? DO YOU WANT TO CALCULATE AND OPTIMIZE TIMES AND ROUTES?

DO YOU NEED TO CREATE SHIPMENTS STARTING FROM DELIVERY ROUTES? DO YOU WANT TO PRINT AND/OR EXPORT THE ROUTES CREATED?

The **Delivery Route Planner** app allows you to **plan delivery tours by calculating** and optimizing times and routes, in Microsoft Dynamics 365 Business Central.



#### List of the features involved:



ALT + Q and DRP

#### Manage delivery routes

for documents such as Sales/ Purchase Orders, Posted Sales Shipments., Warehouse Receipts., Transfer Orders

### **Calculate and optimize**

transfer times / routes

## **Generate shipments**

from the delivery routes

#### **Print and export**

the planned routes

#### Manage vehicles and drivers

the planned routes

#### Route plans

Sequence Code in Tour

Sales Order

Sales Order

1337

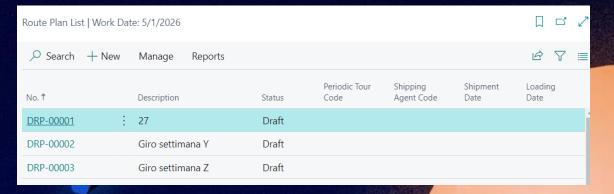
→ 1000

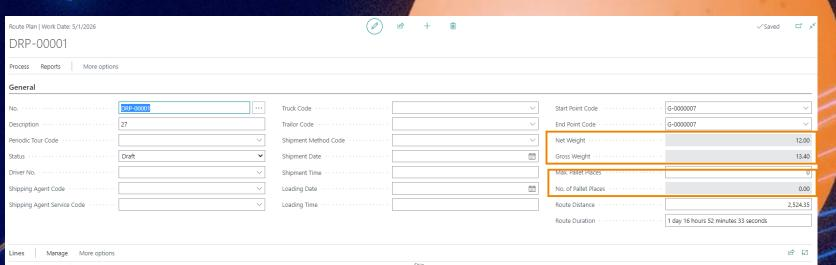
2000

3000

4000

6000





To/Order

Address

004

Name

GIOVE SPA

Via Druento, 175

Via Matteotti, 107

Via Boccacio, 80

Via Carducci, 12

Viale della liberazione 16

Via Guglielmo Marconi, 16

Post Code

10151

18038

35128

30027

Torino

Milano

Napoli

Padova

San Donà di Pia...

Net Weight

0.00

0.00

0.00

0.00

0.00

Sell-to/Buy-from Name

GIOVE SPA

GIOVE SPA

GIOVE SPA

GIOVE SPA

GIOVE SPA

C00140

C00140

C00140

C00140

C00140

C00140

102445

102451

102453

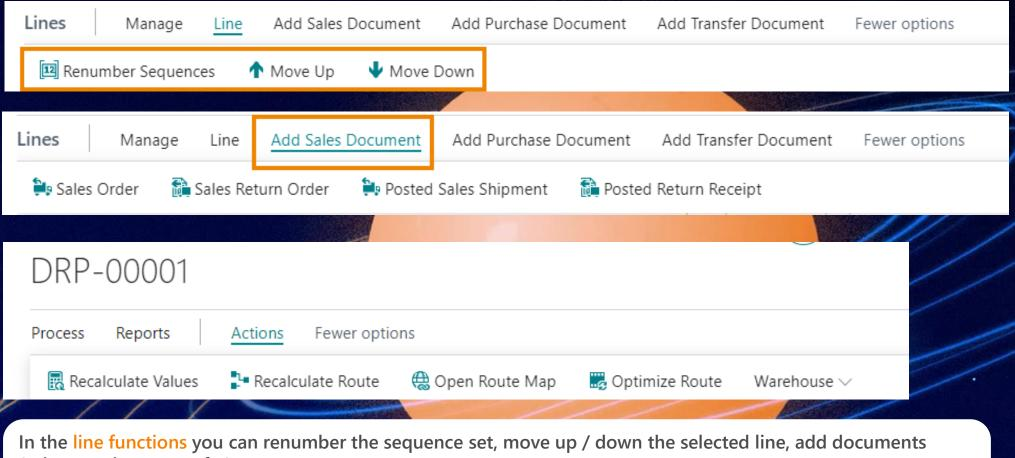
In Route Plan List (DRP) you can enter the routes

For each Card it is possible to define a status: draft, confirmed, closed.

The header fields are a filter for selecting the documents to be attached to the delivery round.

#### Route plans





(sales, purchase, transfer).

In the header, by pressing Actions you can recalculate the weights and pallets, the duration and distance of the route. You can also open the route map.





$\leftarrow$	Work Date: 8/31/2026		Ė	+	Î		✓ Saved	
	Delivery Route Setup							
	General							
	Route Plan Nos.	Document Line	<u> </u>	Default St	art Point Code			~
	Weight Calc. Source	Doc. Shipping Info	~	Default Er	nd Point Code · · · · · · · · · · · · · · · · · · ·			~
	Pallet Calc. Source	em Category	~	Whse. Shi	pment Grouping	None		~
	Pallet Item Category Filter	Doc. Shipping Info		Whse. Red	eipt Grouping · · · · · · · · · · · · · · · · · · ·	None Group All		
	Manage Geo Locations · · · · · · · · · · · · · · · · · · ·			Exclude O	rders Completly Received/Shipped · · · ·	Group per Customer		

On the setup page you must enter a serial number and you must define how to calculate weights and pallets. It must also be decided whether to enable geolocations and how to group shipments and receipts.

# Delivery Route Planner App for Microsoft Dynamics 365 Business Central

**SUBSCRIPTION** 

Some features of the Delivery Route Planner app for Microsoft Dynamics 365 Business Central require a subscription.

The subscription can be activated from Subscription control panel or directly from the notification messages that the system proposes, by clicking on the link that allows you to start the subscription wizard.

Contact us for more info:

www.eos-solutions.it/en/contact-support.html











